INSTRUCTIONS FOR ACCESSING LOTTSA PARKING VALIDATION

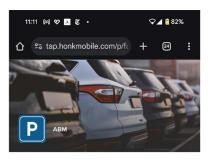
NO APP, NO PAYMENT REQUIRED • LOTTSA WILL COVER PARKING COSTS



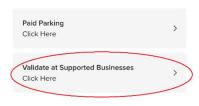
While in the surface parking lot, find the "PAY HERE" signs that include a QR Code

On your smart phone, open your camera and aim it at the QR Code. A link will appear on the image. **Tap the link.** (No need to take a picture.)





Picker



POWERED BY

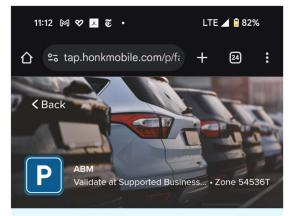
A window will open in the browser on your phone. On the first screen tap on the option to **"Validate at Supported Businesses."**

On the second screen

1 enter your license plate number, so that the validation is associated with your car

2 from the drop-down menu for
"Choose Rate" select "Validation
Grace Period"

3 Then tap the blue "Park For Free" option at the bottom of the screen.



Once you click "Park for Free" you will have 15 minutes to scan the QR code at the supported business.

Plate Number	
RAN564 <mark># 1</mark>	
Choose Rate	
Validation Grace Period # 2	~
Parking Fees (Tax Incl)	\$0.00
Service Fee	\$0.00
Add Promo	
TOTAL	\$0.00

By purchasing, you agree to HONK's Terms and Conditions

Park For Free # 3

POWERED BY **HONK** Forget Me

11:13 ⋈ ♥ I C • • • • • • • I 81% Session #O3A7QNWC

Thank you for using HONK!

START DATE 11:12 AM Nov 19, 2024	00	END DATE 11:27 AM Nov 19, 2024
Vehicle		RAN564
Location Valid	tion Validate at Supported Businesses (Zone 54536T) Operated by ABM	
Expiry	Nov 19, 2024 at 11:27 AM	
		Extend Session
INVOICE #03A7G	NWC	
Parking (Tax Incl)		\$0.00
Service Fee		\$0.00
Total		\$0.00
Charged to N/A Processed on Nov 19	9, 2024 at 11:12 AM	

The next screen is a confirmation that you are authorized to park for a 15 minute window. (You will be offered a "receipt" if you provide an email. You can opt out by clicking the option "Not now")

If you want to receive notifications when your time is running out, touch the "Expiry Notification" option and follow the instructions.



Email Receipt

Ę

I

HEAD OVER TO LOTTSA!

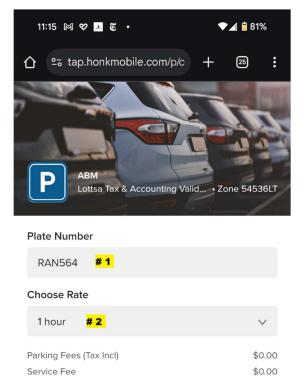
When you are admitted into Lottsa's office by a staff member, let them know that you need parking validation.

They will show you a different QR Code. Once again, aim your camera at the QR Code, and tap the link on the screen. A new browser window will pop up that

<mark># 1</mark> confirms your license plate number and

2 offers another drop down menu to choose the total amount of time that you need in the parking lot.

<mark># 3</mark> Then tap the blue button at the bottom of the screen.



Add Promo TOTAL \$0.00

By purchasing, you agree to HONK's Terms and Conditions

Park For Free #3

POWERED BY I

Your parking is validated!

Common Questions:

- If I don't have a smart phone, or have difficulty with the parking lot QR code, what should I do? Come straight to Lottsa, and we can help you with the entire transaction.
- What if I need more time than I selected? We also have all QR codes at the office, so you can go through the process again to add another hour.